

# Handover performance in mobile WIMAX networks

# Jvoti Yadav<sup>1</sup>, Bijender Mehandia<sup>2</sup>

Student, ECE Department, Gurgaon Institute of Technology & Management, Gurgaon, India<sup>1</sup>

Professor, ECE Department, Gurgaon Institute of Technology & Management, Gurgaon, India<sup>2</sup>

Abstract: WIMAX is Wireless Interoperability for Microwave Access. It is a telecommunication technology that provides wireless data over long distances in several ways, from point-to-point links to full mobile cellular type access. The main consideration of Mobile WiMAX is to achieve seamless handover such that there is no loss of data. In WiMAX both mobile station (MS) and base station (BS) scans the neighboring base stations for selecting the best base station for a potential handover. Two types of handovers in WiMAX are: Hard handover (break before make) and Soft handover (make before break). To avoid data loss during handover we have considered soft handovers this research topic. We have proposed a technique to select a base station for potential soft handover in WiMAX. We have developed a base station selection procedure that will optimize the soft handover such that there is no data loss; handover decision is taken quickly and thus improving overall handover performance. We will compare the quality of service with hard handover and soft handover. We have analyzed the proposed technique with an existing scheme for soft handover in WiMAX with simulation results.

Keywords: WiMAX, Handover, BER, FBSS, MDHO

#### I. **INTRODUCTION**

Broadband Wireless Access (BWA) systems to be used in mean that the base station must be changed. WMANs (Wireless Metropolitan Area Networks), commonly referred to as WiMAX (Worldwide Interoperability for Microwave Access). The original standard IEEE 802.16 does not support mobility and for this purpose IEEE 802.16e-2005 was introduced [1]. It is handover is used when the communication channel is also known as Mobile WiMAX. It is the new mobile released first and the new channel is acquired later from version of the older WiMAX specification known as IEEE the neighboring cell. For real-time users it means a short 802.16e-2004 which is wireless but fixed, it lacks the disconnection of communication. Thus, there is a service ability for user to move during data transmission. The interruption when the handover occurs reducing the main purpose of WiMAX is to provide users in rural areas with high speed communications as an alternative to expensive wired connections (e.g. cable or DSL) [2]. That is WiMAX is capable to provide high speed internet to last mile connections. But this is not the only purpose of WiMAX systems. Mobile WiMAX allows the user to A. move freely during data transmission. The main consideration of mobile WiMAX is that there should be no data loss when the moving user switches from one base station to another i.e. during handover. Handover is procedure when a mobile station changes the serving base station. The reason for handover could be relatively low signal strength or work load of base station [3].

#### HANDOVERS IN WIMAX II.

A special requirement of a mobile device is the ability to change its serving base station if there exists another base station with better signal strength in the reach of mobile station (MS). Handover is a procedure that provides continuous connection when a MS migrates from the airinterface of one BS to another air-interface provided by another BS without disturbing the existing connections. Handovers are needed to support mobility.

For a handover to occur, one needs to have at least two base stations: serving base station (SBS) and target base station (TBS). The handover is generally considered as

Copyright to IJARCCE

IEEE 802.16 standard defines the air interface for fixed change in serving base station but it does not necessarily

#### III. **TYPES OF HANDOVER**

There are two types of handovers used in cellular network systems: hard handover and soft handover. The hard quality of service. Hard handover is used by the systems which use time division multiple access (TDMA) and frequency division multiple access (FDMA) such as GSM and General Packet Radio Service (GPRS) [4].

## HARD HANDOVER

The entire process of HHO in IEEE 802.16e is broadly divided into Network Topology Acquisition Phase (NTAP) and the Actual Handover phase (AHOP). Detailed explanation of the entire procedure can be found in [5]. Network Topology Acquisition Phase: During the NTAP, the MS and serving BS (SBS), together with the help of the backhaul network, gather information about the underlying network topology before the actual handover decision is made. This is done to identify lists of potential NBSs, out of which one particular TBS may be chosen for the handover activity. The major tasks involved in this phase are briefly as follows:

BS advertises the Network Topology: Using MOB NBRADV (Mobile Neighbour Advertisement) message, the SBS periodically broadcasts information about the state of the NBSs, preparing for potential handover activities. The SBS keeps on gathering these channel information of the NBSs with the help of the backbone network.

www.ijarcce.com



Scanning of advertised neighboring BSs by MS: The MS diversity set as anchor base station sends its current scans the advertised BSs within specific timeframes, to location to it which is sent to base station controller for select suitable candidate BSs for the handover. A list of decision of a handover. Whenever there is a need of potential candidate TBSs is thus maintained.

This procedure is carried out with the help of Scanning Interval Allocation request and response messages (MOB SCN-REQ and MOB SCN-RSP), respectively, sent by the MS and the SBS. In the end, Scanning Result Report (MOB SCN-REP) summarizes all the scanning activities.

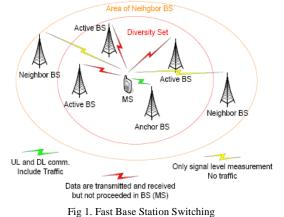
scanning is followed by contention/non-contention ranging activities through which the MS gathers further information about the PHY channel related to the selected TBSs. Ranging Request (RNG REQ) and Ranging Response (RNG RSP) messages are used for this purpose. Ranging may be followed by optional association activities through which the MS gets associated with the potential target BS candidates. Association Result Reports (MOB ASC-REP) are used for this purpose.

#### В. SOFT HANDOVER

The soft handover, in contrast to hard handover, establishes multiple connections with neighboring cells. Soft handover is used by the code division multiple access (CDMA) systems where the cells use same frequency band using different code words. Each MS maintains an active set where BSs are added when the RSS exceeds a given threshold and removed when RSS drops below another threshold value for a given amount of time specified by a timer. When a presence or absence of a BS to the active set is encountered soft handover occurs. The systems using soft handoff are Interim Standard 95 (IS-95) and Wideband CDMA (WCDMA).

## FAST BASE STATION SWITCHING

We are considering fast base station switching technique. In this method a diversity set is maintained for each mobile station. The serving base station and mobile station monitors the neighboring base stations that can be added in diversity set. Diversity set is maintained by both mobile station and serving base station. Diversity set is collection of base stations that can be chosen as target base station for a handover.



handover base station controller sends handover initiation message to mobile station. Handover decision can be taken by mobile station, base station or base station controller depending upon the implementation [6].

## MACRO DIVERSITY HANDOVER

Ranging and Optional Association Activities: The MDHO is designed to allow full seamless mobility at much higher speeds (up to 120 kmph). It has the advantage of performing handovers within sectors having the same carrier frequency due to their employing the universal reuse concept.

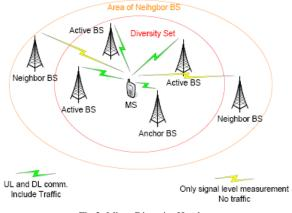
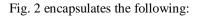


Fig 2. Micro Diversity Handover



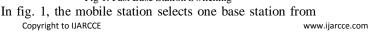
Diversity set: Diversity set is the group of BS's selected by an MS such that all these BS's operate on same frequency channel and are synchronized on time and frame level. Diversity set is formed by sharing of MAC context between BS and MSS. Also MSS select only those BS's as the member of diversity set whose CINR (Carrier to interference noise ratio).

Updating the Diversity set: Diversity set may be updated under two situations: first when the CISR level of the serving BS falls below a predefined level known as H Delete threshold, while the second case any BS is added into the diversity set if it has CISR levels above H Add threshold.

Active BS: All the BS's of the diversity set having all the information about the MSS including the MAC context.

Serving BS: This is the BS to which the MS is recently handed over or registered with.

Neighbour BS: This is the BS which is not the part of diversity set i.e., no traffic is exchanged with this BS but still MS can perform the signal strength measurement with this BS.





## COMPARISION BETWEEN SOFT AND HARD HANDOVER

PARAMETER	HARD HANDOVER	FBSS	MDHO
Latency	High	Medium	Low
Complexity	Low	Medium	High
Reliability	Low	Medium	High
Packet Loss	High	Low	Low
Cost	Low	Medium	High
Link Quality	Low	Medium	High
Speed	Low	Medium	High

### IV. MATLAB SIMULINK RESULTS

Handover performance of mobile WiMAX is evaluated by measuring bit error rate (BER) versus time lapsed when packets transmitted from source to destination station through different modulation techniques like BPSK, QPSK & 16QAM. During performance evaluation different parameters like cyclic prefix, no. of OFDM symbols, bandwidth and no. of channels are considered which are entered by user. Following are the steps followed for simulation-

1) Simulation are as (BPSK, QPSK, 16 QAM).

2) Type of "cyclic prefix" (1/4 1/8 1/16 1/32). 3) The simulation WITH and WITHOUT encoding of the bits and study.

4) We carry out the simulation through different SUI channels (=1).

5) We do a simulation with different values of the nominal BW of the system.

6) To exit the program.

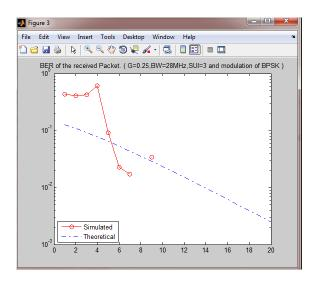


Fig 3. Handover Performance for BPSK channel

X-axis denotes the time lapsed during transmission. Y-axis denotes the BER (Bit Error Rate).

Red line -indicates Hard Handover or Simulated result. Blue line-indicates Soft Handover or Theoretical result. to other modulation techniques like 16 QAM as packets get lost and BER increases as time

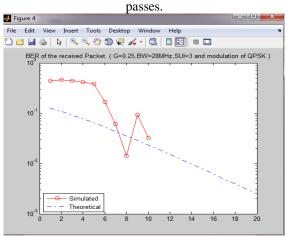


Fig 4. Handover Performance for QPSK channel

In QPSK very poor performance is shown in figure 4 as data get lost after some time interval & BER increased as time passes.

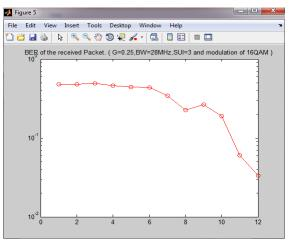


Fig 5. Handover Performance for 16 QAM channel

In above simulated figure 5, only hard handover is shown because 16 QAM works at 128 bit in case of hard handover & thus we got the result. For soft handover, 16 QAM requires to work at 64 bit that's why we doesn't get result for soft handover. Better performance is shown by 16 QAM as compare to other modulation technique like BPSK & QPSK.

## V. CONCLUSION

We simulated the more realistic handover in the mobile WiMAX using MATLAB with WiMAX and mobility modules. The goal of this simulation is to find out the relationship between the handover latency and the velocity of mobile station. It can be seen that the current handover mechanics used in the MATLAB meets the requirement of seamless handover in mobile WiMAX when the mobile station travel at the speed of 20 m/s. Although, using linkgoing down mechanism will dramatically reduce the handover latency, it is still a challenge to achieve the full mobility: up to 120 km/h, handover latency of less than 50 In fig.3, for BPSK, poor performance is shown as compare ms with an associated packet loss that is less than 1



percent.

## REFERENCES

- [1] Parviz Yegani, "WiMAX Overview," IETF-64 Cisco Systems, November 2005.
- [2] IEEE P802.16e/D12, "Air Interface for Fixed and Mobile Broadband Wireless Access Systems: Amendment for Physical and Medium Access Control Layers for Combined Fixed and Mobile Operation in Licensed Bands", October 2005. [3] WiMAX Forum, "Mobile WiMAX – Part I: A technical overview and
- performance evaluation," August, 2006.
- [4] Michael Carlberg Lax and Annelie Dammander WiMAX A Study of Mobility and a MAC-layer Implementation in GloMoSim.
- [5] Koodli, R., "Fast Handovers for Mobile IPv6", RFC 4068, 2005.[6] Zdenek BECVAR, Pavel MACH, Robert BESTAK, Initialization of Handover Procedure in WiMAX Networks.