

A Novel Wireless Biomedical Monitoring System with **Dedicated FPGA-based ECG Processor**

Korani Ravinder Phd¹, Mohd Irfan-ur-Rahman², Md Wajid Hussain³M-Tech, Md Abdul Khader⁴, Ased Mohiuddin⁵ Asst. Professor, ECE Department, VIFCET, JNTU Hyd-75^{1,3}

PG Scholar in VLSI Design Department of E.C.E VIFCET, JNTU Hyd-75: ^{2,4} DECE Student Bio-Medical Engineering Govt Polytechnic SBTET Hyd⁵

Abstract—A novel portable and wireless biomedical monitoring system featuring on demand wireless data transmission of ECG signals and time-frequency HRV analysis for personal and home healthcare applications is presented in this work. In order to provide comfort and convenience to patients, the device's size, power consumption and portability are of first priority. The ECG processor based on previous hardware design [1] acquires three-channel ECG biomedical raw data through an analog front-end (AFE) circuit, and it measures the time between successive heart beats on lead II as RR intervals for HRV analysis. Functions such as QRS complex peak detection, RR intervals calculation, and timefrequency analysis of HRV have also been developed in hardware. A real-time HRV analysis processor is realized by employing a Lomb periodogram for time-frequency power spectral density (PSD) analysis of the heart rate. The proposed ECG monitoring system has been implemented in Field-Programmable Gate Arrays (FPGA) and it features high integration density, portability, wireless transmission and low cost.

Keywords-Biomedical monitoring system; ECG; heart rate variability (HRV); Lomb periodgram; wireless communication; **FPGA**

I. **INTRODUCTION**

indicator for the elderly. Cardiovascular diseases are always signal monitoring system is most indispensable for real-life the leading cause of death in many countries including the applications. United States. Due to the rapid growth of elderly population in recent years, health monitoring systems have played a more important role in the early detection of heart attack and cardiovascular diseases than ever before.

During a medical emergency, whether or not condition is heart-related, the ECG monitoring system is able to provide critical information regarding the vital signs

In recent years, heart disease is a major concern in the health of the patient. Therefore, a comprehensive ECG biomedical

Long-term care is a variety of services that provides medical and non-medical care to people who have a chronic illness or disability. Four out of ten people above the age of 65 will use a nursing home, and many will require long-term home the care and other related services. However, traditional ECG diagnostic products from different companies are often too bulky and impractical for patients to use in long-term health monitoring applications.



patients to purchase for personal use at their own home. In ECG monitoring system in hardware on FPGA. view of budgets and convenience of use, we propose an integrated ECG monitoring system with high integration density and low cost feature as an efficient and affordable solution to acquisition of ECG signals for either physiological diagnosis or patient monitoring.

Through its compact integration and wireless transmission in wireless technology, many studies have been devoted to capability features, the system is able to provide users with the design and implementation of the portable ECG portable, real-time heart beat detection and time-frequency healthcare monitoring system for a wide range of HRV analysis of acquired ECG biomedical signals. An applications. integrated portable ECG monitoring system with the ability to wirelessly transmit data has the following advantages:

٠ normal routines;

٠ Reduce the stress of patients from being attached to has also been proposed in many studies. a biomedical monitoring system;

 \div Enhance the applicability of ECG healthcare;

• Provide real-time analysis for immediate reaction.

In this work, a real-time ECG monitoring system featuring HRV analysis and wireless data transmission through Bluetooth module based on a System-on-Chip (SoC) development platform is proposed. Due to its high

Furthermore, these ECG products are too expensive for integration density and flexibility, we implement the

Furthermore. я Universal Asynchronous **Receiver/Transmitter** (UART) used is as the communication interface to the Bluetooth module, and the system can also be interfaced to other devices, such as ZigBee modules or a PC. With the recent advancements

In a wireless 2-lead ECG system was developed to monitor vital signs and cardiac information with end deployment in Increase the mobility of patients and allow for an Intensive Care Unit (ICU) application. The use of standard wireless technologies such as Bluetooth or ZigBee

> The rest of the paper is outlined as follows. A system description of the proposed ECG monitoring system is first discussed in Section II. Section III introduces the verification using the SoC development platform. Experimental results are presented in Section IV, and the paper is concluded in SectionV.



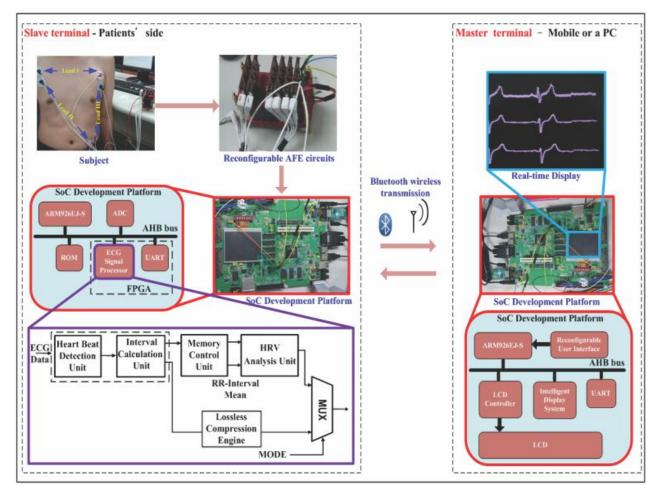


Figure 1. Overall system architecture of the proposed ECG monitoring system.

II. **DESCRIPTION OF THE ECG MONITORING SYSTEM**

The Cheetah ARM SoC platform solution offered by data, and the compressed stream is transmitted over a development of the proposed ECG monitoring system, for its wireless Bluetooth communication link. Since UART is rich set of SoC features and friendly technical support. The employed as the communication interface to the Bluetooth overall system architecture of the proposed ECG monitoring module, interfacing with other devices, such as ZigBee system is depicted in Figure 1.

is responsible for collecting the data from detection configuration wizard. Configuration options such as enabling

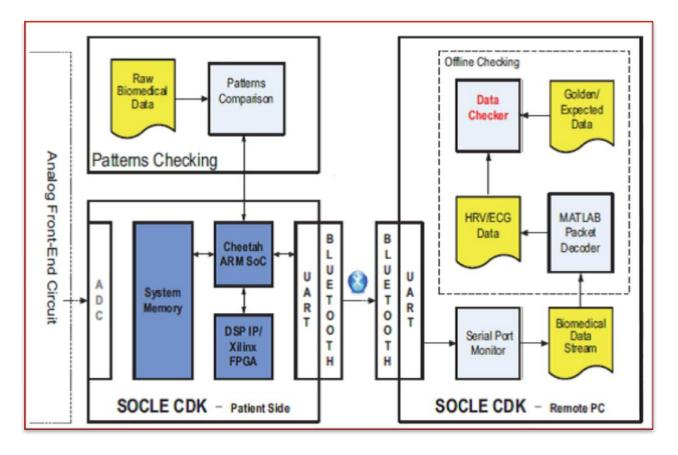
through the technique of digital filtering. Then, a employed to perform time-frequency HRV analysis.

Finally, a lossless ECG compression engine compresses the modules or a PC, can also be considered into our system.

The SoC development platform (slave terminal) includes an In the master terminal, such as mobile or PC applications, an ADC to convert ECG raw data received from a SoC development platform has been employed to monitor reconfigurable analog front-end (AFE) circuit proposed in. the biomedical signal of patients wirelessly. The system An ADC controller embedded in the ECG signal processor configuration mode on the master terminal can be set via a



of HRV analysis or bypassing the ECG signals to the LCD $_{ARM926EJ-S}TM$ microcontroller. display can be set in the user interface controlled by the



III. VERIFICATION USING THE SOC DEVELOPMENT PLATFORM

Figure 2. Verification setup on SoC development platform for the ECG biomedical monitoring system.

Verification setup on SoC development platform for the ECG biomedical monitoring system is shown in Figure 2. Raw biomedical data are first pre-loaded into system memory via an in-circuit emulator (ICE) connected to the ARM processor.

Furthermore, we also can acquire real-time biomedical data from the AFE circuit instead of data patterns from memory. The data patterns are sent to the DSP IP – ECG processor and the processed data stream are sent to the remote PC using commercial serial port monitoring software through UART interface connecting a Bluetooth module. Finally, the

biomedical data stream are decoded with a MATLAB stream decoder and verified to match with golden expected data.

IV. EXPERIMENTAL RESULTS

Figure 3 shows HRV analysis using Lomb time-frequency distribution (TFD) of ECG data from the on-line MIT-BIH arrhythmia database. The output data received at the master terminal are displayed on the LCD. In addition, the results can also be displayed with an alternate display module on PC aspresented in Figure 4.



The proposed ECG monitoring system based on the SoC calculating time-frequency HRV analysis in real-time, and is development platform demonstrates that the system is feasible for VLSI implementation. capable of displaying the 3-channel ECG signals and

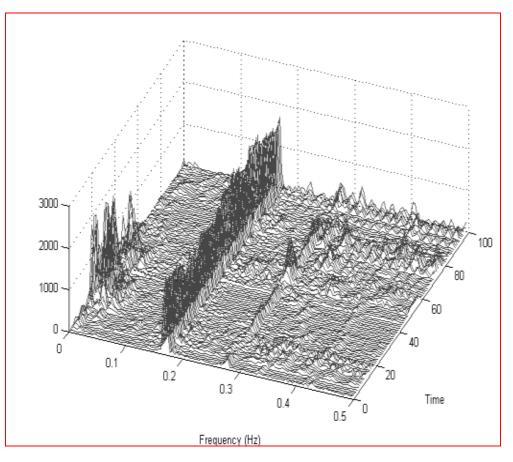
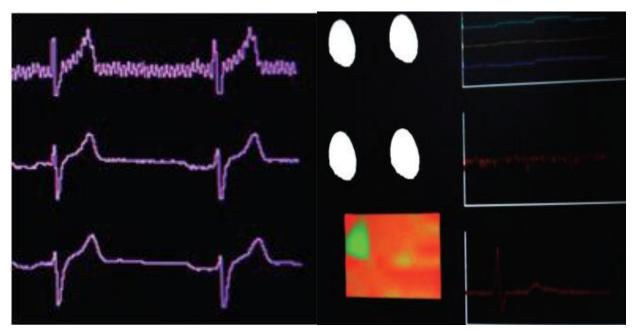



Figure 3. Time-frequency HRV analysis using Lomb TFD





(a) 3 ch. ECG signals close up on LCD

(b) Display module on PC



(c) Alternate demonstration setup

Figure 4. Real-time biomedical data display on LCD



V. CONCLUSION

An ECG monitoring system featuring a dedicated ECG signal processor for real-time, portable, and wireless health monitoring implemented on an SoC FPGA development platform is presented. The proposed system was presented to showcase this work as a proof-of-concept design for the ECG monitoring system. It features important advantages such as comfort, connectivity and portability. Finally, the ECG signal processor is scheduled for tape-out under TSMC 90nm CMOS technology. Due to its high integration density properties, our SoC design can be applied to a wider range of biomedical applications. ACKNOWLEDGMENT This work was supported in part by the National Science Council of Taiwan, R.O.C., under grant NSC101-2220-E-009-049. The authors would also like to express their sincere appreciation to the National Chip Implementation Center for chip fabrication and testing service.

ACKNOWLEDGMENT

This work was supported in part by the National Science Council of Taiwan, R.O.C., under grant NSC101-2220-E-009-049. The authors would also like to express their sincere appreciation to the National Chip Implementation Center for chip fabrication and testing service.

REFERENCES

[1] Chia-Ching Chou; Shao-Yen Tseng; Chua, E.; Yaw-Chern Lee; Wai-Chi Fang; Hsiang-Cheh Huang; , "Advanced ECG processor with HRV analysis for real-time portable health monitoring," Consumer Electronics - Berlin (ICCE-Berlin), 2011 IEEE International Conference on , vol., no., pp.172-175, 6-8 Sept. 2011

[2] National Vital Statistics Reports Deaths: Final Data for 2007, Volume 58, Number 19.

[3] (2010). US Department of Health & Human Services : Agency for Health Care Policy and Research.

[4] Shao-Yen Tseng; Wai-Chi Fang; , "An EKG system-on-chip for portable time-frequency HRV analysis," Consumer Electronics (ICCE), 2011 IEEE International Conference on , vol., no., pp.559-560, 9-12 Jan. 2011

[5] Yongming Yang; Xiaobo Huang; Xinghuo Yu; , "Real-Time ECG Monitoring System Based on FPGA," Industrial Electronics Society, 2007. IECON 2007. 33rd Annual Conference of the IEEE , vol., no, pp.2136-2140, 5-8 Nov. 2007

[6] Krejcar, O.; Janckulik, D.; Motalova, L.; Musil, K.; , "Real Time Processing of ECG Signal on Mobile Embedded Monitoring Stations," Computer Engineering and Applications (ICCEA), 2010 Second International Conference on , vol.2, no., pp.107-111, 19-21 March 2010

[7] Fulford-Jones, T.R.F.; Gu-Yeon Wei; Welsh, M.; , "A portable, low-power, wireless two-lead EKG system," Engineering in Medicine and Biology Society, 2004. IEMBS '04. 26th Annual International Conference of the IEEE , vol.1, no., pp.2141-2144, 1-5 Sept. 2004

[8] S. Borromeo, C. Rodriguez-Sanchez, F. Machado, J. A Hernandez-Tamames, and R. de la Prieta, "A Reconfigurable, Wearable, Wireless ECG System," *29th Annual International Conference of the IEEE Engineering in Medicine and Biology Society*, pp. 1659-1662. 2007.

[9] D. Simunic, S. Tomac, and I. Vrdoljak, "Wireless ECG Monitoring System," 1st International Conference on Wireless

Communication, Vehicular Technology, Information Theory and Aerospace & Electronic Systems Technology, pp. 73-76, 2009.

[10] B. A. Walker, A. H. Khandoker, and J. Black, "Low Cost ECG Monitor for Developing Countries," 5th International Conference on Intelligent Sensors, Sensor Networks and Information Processing, pp. 195-199, 2009.

[11] K. Bonam, K. Youngjoon, L. InSung, and Y. Ilsun, "Design and Implementation of a Ubiquitous ECG Monitoring System Using SIP and the Zigbee Network," *Future Generation Communication and Networking*, pp. 599-604, 2007.

[12] H. Lee, S. Lee, K. Ha, H. Jang, W. Chung, J. Kim, Y. Chang, and D. Yoo, "Ubiquitous Healthcare Service Using Zigbee and Mobile Phone for Elderly Patients," *International Journal of Medical Informatics*, vol. 78, pp. 193-198, Aug. 2009.

[13] S. Dagtas, G. Pekhteryev, and Z. Sahinoglu, "Multi-Stage Real Time Health Monitoring via ZigBee in Smart Homes," 21st International Conference on Advanced Information Networking and Applications Workshops, pp. 782-786, 2007.

[14] Chung-Han Tsai; Zong-Han Hsieh; Wai-Chi Fang; , "A lowpower low-noise CMOS analog front-end IC for portable brain-heart Monitoring applications," Life Science Systems and Applications Workshop (LiSSA), 2011 IEEE/NIH , vol., no., pp.43-46, 7-8 April 2011